

International Advanced Research Journal in Science, Engineering and Technology Vol. 2, Issue 5, May 2015

# Suaeda Maritima: A Potential Carbon Reservoir of Coastal Zone

Subhashis Das<sup>1\*</sup>, Sufia Zaman<sup>1</sup>, Prosenjit Pramanick<sup>1</sup>, Nabonita Pal<sup>2</sup>, Abhijit Mitra<sup>3</sup>

Department of Oceanography, Techno India University, Salt Lake Campus, Kolkata, India<sup>1</sup> Department of Biotechnology, Techno India University, Salt Lake Campus, Kolkata, India<sup>2</sup> Department of Marine Science, University of Calcutta, 35 B. C. Road, Kolkata, India<sup>3</sup>

**Abstract**: Currently there has been an increasing focus on coastal floral community because of their carbon storing capacity. Although, the true mangrove species have been widely covered worldwide to highlight their stored and sequestered carbon in this natural carbon reservoir, very little species-wise data is available on carbon stored in tidal marsh vegetation which constitutes the mangrove associate floral community and is also an important component of blue carbon reservoir. Stored carbon in the Above Ground Biomass (AGB) and Below Ground Biomass (BGB) of *Suaeda maritima* (a mangrove associate species) was estimated during April, 2015 at Frazergaunge and Bali island of Indian Sundarbans. Soil Organic Carbon (SOC) was also monitored simultaneously to evaluate the amount of carbon (BGC) were relatively higher in Frazergaunge compared to Bali island, which may be attributed to relatively higher anthropogenic pressure in the former region.

Key words: Carbon content, mangrove associate, Suaeda maritima, Indian Sundarbans.

#### INTRODUCTION

Mangrove forests are the most recognizable intertidal colonizer in the tropics: this habitat type is dominated by 73 species of trees and shrubs, including some ferns and at least one type of palm, that have evolved to thrive in anaerobic soils with varying levels of salinity (Spalding *et al.*, 2010). Saltmarshes are the other *vital* intertidal habitat included in mangrove ecosystems and constitute the mangrove – associate floral community. They are often found in similar environments as mangroves, including estuaries, deltas, and low-lying coasts that experience low wave energy (Adam, 2002).

The mangrove associate floral community does not possess the typical features of true mangrove species, but they play a crucial role in shaping the entire mangrove ecosystem as a blue carbon sink. In India, the mangrove ecosystems have 809 species of associate flora (Kathiresan and Qasim, 2005) that includes 12 species of saltmarsh vegetation, 11 species of seagrasses, 559 species of algae, 69 species of bacteria, 103 species of fungi, 23 species of

Mangrove forests are the most recognizable intertidal actinomycetes and 32 species of lichens (Kathiresan and colonizer in the tropics: this habitat type is dominated by Rajendran, 2005).

Saltmarsh plants adapt to survival under submerged conditions. The diversity of plant communities is modest about ten to twenty species in saltmarshes. They must cope with the stress of flooding and salinity (Keddy, 2000). Saltmarshes exhibit unique plant zonation based on hydrology and salinity levels. High marshes include Spartina patens (salt meadow cordgrass), Distichlis spicata (spikegrass), Iva frutescens (marsh elder), Juncus gerardi (blackgrass), J. roemerianus (black rush), Limonium carolinianum (sea lavender) and other genera such as Arthrocnemum, Artriplex, and Suaeda (seablite). The short form of Spartina alterniflora, Salicornia spp. and Distichlis spp. are in the middle marshes. The tall form of Spartina alterniflora Loisel (smooth cordgrass) dominates low marshes (Mitsch and Gosselink, 2000). Suaeda species are halophytes, one of the most

Copyright to IARJSET



1998). More than 100 annual or perennial species al., 2006) to  $2010 \times 10^{12}$  g C (Siikamäki et al., 2012). belonging to the genera Suaeda occur along sea coasts and Considering the distribution of tidal marsh vegetation and in other saline habitats throughout the world (Powell, their capacity to function as a natural carbon pool, it is associate herbaceous shrub which normally grows in the community in an elaborate manner. In the present study, intertidal mudflat where the soil is regularly exposed to an approach has been made to estimate the carbon content changing environmental variables because of high and low of S. maritima which is a predominant mangrove associate tides. Locally known as Giria shak or Gire shak in Indian species found in Indian Sundarbans. Sundarbans, the plant is also called as seablite which belongs to the Chenopodiaceae family and are normally 30 to 37 cm in height. The stem develops many lateral branches and the leaves are fleshy, green - red in colour. S. maritima is a hairless annual, prostrate to erect, and its height ranges from 10 to greater than 30 centimetres (Clapham et al., 1959). S. maritima normally grows on mid-and-outer estuaries, on the muds and river flats. The species grows gregariously and covers large scale in the frequently inundated river flat lands. It is distributed throughout the coastal areas and in the saltmarshes in India and South East Asian coasts (Naskar and Mandal, 1999). An observation of saltmarshes of Sussex, Southern England revealed that S. maritima thrives at the extreme high tide mark, where they grew on sheltered banks without other species, were greater than 30 cm in height with many lateral branches (Wetson et al., 2012).

A series of studies have been carried out worldwide on tidal marshes to pinpoint their carbon storage capacity. Compared to true mangrove floral species, marsh vegetation has slightly less carbon per hectare (about 393t The biomass was estimated by removing the entire plants C ha<sup>-1</sup>) and significantly smaller global coverage along with roots and shoots from five quadrates. Plant (Siikamäki et al., 2012). Saltmarshes are considered to be material was thoroughly washed in the ambient water an important component of the global carbon cycle (Choi immediately after collections, as well as with tap water, to and Wang, 2004). Although, the lower carbon level in remove adhering debris and sediments. The root, stem and tidal marshes is attributed to the herbaceous nature of leaves were separated and sun dried and weighed and the plants that do not accumulate carbon in wood as in the results were expressed as gm m<sup>-2</sup> on an average basis. case of mangrove tress (Bridgham et al., 2006), the tidal marsh covers  $22 \times 10^3$  km<sup>2</sup> area globally (Chmura *et al.*, 2003). The carbon pool in tidal marsh plant biomass has been estimated at  $7 \times 10^{12}$ g C (Bridgham *et al.*, 2006). Another global picture suggests that the total carbon pool

common plants in saline and alkaline soils (Shao and Li, in tidal marshes ranges from  $437 \times 10^{12}$  g C (Bridgham et 1998). S. maritima (L.) Dumort is a saltmarsh mangrove therefore highly important to assess the saltmarsh plant

#### MATERIALS AND METHODS

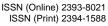
### Sampling for biomass estimation of S. maritima

Tidal marsh beds of Frazergaunge and Bali island, belonging to the Indian side of Sundarban mangrove wetland, were selected for this study. The field work was undertaken during ebb tide in April, 2015. The survey month belongs to the pre-monsoon period of the study area. The marsh bed is inundated by high tide water twice a day as the area experiences semidiurnal nature of tide.

A perpendicular belt (~50 m width) transect to the shore was laid on the S. maritima beds in the selected stations. The length of transect varied from 20 to 250 m depending upon the horizontal extent of beds to the shore. The population density of S. maritima was estimated through quadrate (1 m  $\times$  1 m in size) method in both the sampling sites. The quadrates were selected at random along the belt transect.

Surface soil sample was collected from the muddy substratum and then sun dried. All non-soil objects were removed as accurately as possible and the soil was finally oven dried for estimation of organic carbon.

Copyright to IARJSET



IARJSET

International Advanced Research Journal in Science, Engineering and Technology Vol. 2, Issue 5, May 2015

**Carbon estimation** 

Direct estimation of percent carbon in the leaf, stem and root was done by Vario MACRO elementar CHN analyzer, after grinding of the oven-dried above ground and below ground plant structures separately. Organic carbon of soil was determined following the modified version of Walkley and Black method (1934).

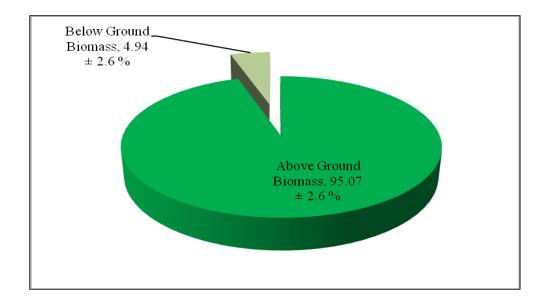
# RESULT

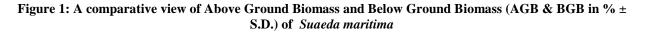
The growing interest on global warming has led the researchers worldwide to study the carbon-storing ability of coastal vegetation. The carbon-storing capacity of this unique producer community is a function of biomass production capacity, which in turn depends upon interaction between edaphic, climate, and topographic factors of an area. Hence, results obtained at one place may not be applicable to another. Therefore region based potential of storing and sequestering carbon by coastal

vegetation on different land types or substratum characteristics needs to be worked out. In the present study stored carbon has been worked out separately for AGB and BGB of *S. maritima* from two sampling stations, significantly different from each other in terms of anthropogenic activities.

# Biomass of S. maritima

Located in the western sector of Indian Sundarbans, Frazergaunge (Station I) exhibited an AGB of 93.69 gm m<sup>-2</sup> to 331 gm m<sup>-2</sup> and BGB of 4.96 gm m<sup>-2</sup> to 8.31 gm m<sup>-2</sup>. The mean AGB and BGB were 153.36 gm m<sup>-2</sup> and 7.89 gm m<sup>-2</sup> respectively. In the vicinity of Bidya riverine system, at Bali island (Station II), the (AGB) and (BGB) values of *S. maritima* ranged from 74.35 gm m<sup>-2</sup> to 236.06 gm m<sup>-2</sup> and 3.98 gm m<sup>-2</sup> to 7.64 gm m<sup>-2</sup> respectively. The mean values of AGB and BGB were 137.284 gm m<sup>-2</sup> and 5.974 gm m<sup>-2</sup> respectively which were relatively lower compared to Station I.







International Advanced Research Journal in Science, Engineering and Technology Vol. 2, Issue 5, May 2015

### Above Ground Carbon (AGC)

In the AGB of the species collected from Frazergaunge, At Frazergaunge, the carbon content in BGB of S. the values of stored carbon ranged from 59.64 to 198.82 maritima ranged from 1.93 to 4.12 gm C m<sup>-2</sup> and the mean gm C m<sup>-2</sup>. The average carbon stored in the AGB was value was 3.02 gm C m<sup>-2</sup>. In case of Bali island, the BGC estimated at 71.01 gm C m<sup>-2</sup>. In case of Bali island, values ranged from 1.64 to 3.15 gm C m<sup>-2</sup> and the mean carbon of stored carbon ranged from the mean 34.9 to 110.83 gm stored in the BGB was 2.46 gm C m<sup>-2</sup>. C m<sup>-2</sup> and the mean value was  $64.45 \text{ gm C m}^{-2}$ .

# **Below Ground Carbon (BGC)**

Station	Geographic Location	Mean AGB (gm m <sup>-2</sup> )	Mean BGB (gm m <sup>-2</sup> )	Mean AGC (gm C m <sup>-2</sup> )	Mean BGC (gm C m <sup>-2</sup> )	Soil organic carbon (%)
I. Frazergaunge	21° 33′ 47.76" N	153.36	7.89	71.01	3.02	1.49
	88° 15′ 33.98" E	(93.69 – 331)	(4.96 – 8.31)	(59.64 - 198.82)	(1.93 – 4.12)	
II. Bali island	22° 04′ 35.17" N	137.28	5.97	64.45	2.46	1.04
	88° 44′ 55.70" E	(74.35 – 236.06)	(3.98 – 7.64)	(34.9 – 110.83)	(1.64 – 3.15)	

# Table 1: A brief summary of our findings on S. maritima collected from Indian Sundarbans

# DISCUSSION

ground (Das, 2015). The species can survive with salt coastal region. non-halophytes are unable to thrive (Sun et al., 2011). The collected from Station I was estimated at 1.49 % which selected stations in the present study are located in two was 0.45 % higher compared to the SOC value of 1.04 % entirely different sectors within the mangrove forest belt recorded at Station II (Table 1). This difference may be

variation was observed in the total plant biomass (AGB In the context of global warming and climate change, one and BGB) and carbon content (AGC and BGC) of our important criteria of coastal vegetation is their potential to targeted species (S. maritima) between the two stations. function as a 'blue carbon' sink. Although vegetated The AGB (leaves and stem) constitutes more than 90% of habitats are acknowledged to be of major importance to the total plant biomass (Figure 1). The carbon content in S. sustain marine biodiversity (Duarte, 2001; Alongi, 2002), maritima is accounted primarily by AGB as mean AGB in they are neglected from present accounts of the global both the stations, in our study, is around 20 times more ocean carbon cycle. The neglect of marine vegetation is than the mean BGB (Table 1). The same has been possibly a consequence of the limited extent of marine reflected in carbon content too (Table 1). The carbon vegetation, which cover only < 2% of the ocean surface sequestration in the AGB of this mangrove associate (Duarte and Cebri´an, 1996). The marsh vegetation of the species, thus, is a function of biomass production capacity Sundarbans comprises of creepers like Suaeda maritima that depends on the interaction between edaphic, climate and S. nudiflora in low-lying areas of upper intertidal flats. and topographic factors. Hence, results obtained at one S. maritima forms stable matting even on the desiccated location may not be generalized through out the entire

concentration equal to or greater than 2%, i.e., 20 psu Soil organic carbon (SOC) also plays a critical role that (Shao and Li, 1998). These halophytes can grow in soils makes S. maritima habitat an ideal inventory of with high salinity and high concentration of iron where atmospheric CO2. The SOC value of S. maritima soil of Indian Sundarbans. Therefore statistically pronounced attributed to some prominent anthropogenic factors to



which Station I is exposed to, but are to some extent absent in Station II, as it falls under the central sector of Indian Sundarbans and close to the pristine Reserve Forest of Indian Sundarbans.

Globally, the carbon content of true mangrove species has 2. been well documented. But our finding backs the concept 3. that a significant amount of atmospheric carbon is also stored annually by the coastal marsh vegetation. The <sup>4</sup>. present assessment generates few core findings as listed <sub>5</sub>. here.

- In *S. maritima*, the AGB is around 90% of the <sup>6</sup>. total plant biomass, which reflects more storage <sup>7</sup>. of carbon in AGB compared to the BGB.
  8.
- Pronounced spatial variation in AGB and AGC in the present study reflects the type and magnitude of anthropogenic activities existing in and around study area.
- Relatively higher AGB and AGC in the species <sup>11.</sup> collected from Frazergaunge (Station I) may be <sup>12.</sup> linked with the anthropogenic activities like fish <sup>13.</sup> landing (in the Frazergaunge harbour), intense <sup>14.</sup> tourism, large number of shrimp farms (that <sup>15.</sup> generate organic waste without treatment) and <sup>16.</sup> industrial discharge. The sewage released from <sup>17.</sup> these units not only fertilize the soil with macroand micro-nutrients (as evidenced through <sup>18.</sup> relatively higher biomass of the species), but also <sup>19.</sup> increases the organic matter in surface soil (higher SOC value compared to Bali island). <sup>20.</sup>
- 4. The considerable carbon pool in *S. maritima* along with the soil strongly advocates the need of  $_{21.}$  marsh vegetation (apart from true mangrove

species) to be included as one of the vital

components in the vertical of blue carbon.

#### REFERENCES

- 1. Adam, P. (2002) Saltmarshes in a time of change. Environmental Conservation, 29 (1): 39 61.
- Alongi, D. M. (2002) Present state and future of the world's mangrove forests, Environmental Conservation, 29, 331–349.
- . Bridgham, S. D., Megonigal, J. P., Keller, J. K., Bliss, N. B. and Trettin, C. (2006) The carbon balance of North American wetlands. Wetlands 26: 889–916.
- Chmura, G. L., Anisfeld, S. C., Cahoon, D. R. and Lynch, J. C. (2003) Global carbon sequestration in tidal, saline wetland soils. Global Biogeochemical Cycles 17: 1–12.
- . Choi, Y. and Wang, Y. (2004) Dynamics of carbon sequestration in a coastal wetland using radiocarbon measurements. Global Biogeochemical Cycles 18: 1–12.
- Clapham, A. R., Tutin, T. G. and Warburg, E. F. (1959) Excursion flora of the British Isles. Cambridge University Press, London.
- Das G. K. (2015) Estuarine morphodynamics of the Sundarbans. Springer International Publishing, Switzerland, p 149.
- Duarte, C. M. (2001) Seagrass Ecosystems. In: Encyclopedia of biodiversity, Edited by: Levin, S. L., Academic Press, San Diego, 5, 254–268.
- Duarte, C. M. and Cebri´an, J. (1996) The fate of marine autotrophic production, Limnology and Oceanography, 41, 1758– 1766.
- Kathiresan, K. and Rajendran, N. (2005) Mangrove esosystems of the Indian Ocean region. Indian Journal of Marine Sciences, 34 (1), 104 – 113.
- 11. Kathiresan, K. and Qasim, S. Z. (2005) Biodiversity in Mangrove ecosystems.
- Keddy, P. A. (2000) Wetland ecology: principles and conservation. Page 614. Cambridge University Press, New York, USA.
- Mitsch, W. J. and Gosselink, J. G. (2000) Wetlands. Third edition. John Wiley, New York, USA.
- Naskar, K. and Mandal, R. (1999) Ecology and Biodiversity of Indian Mangroves. Daya Publishing House, New Delhi, India.
- 5. Powell Michael A. (1998) Trees and shrubs of the Trans Pecos and adjacent areas. University of Texas press Ed. p. 117.
- 16. Shao, Q. L. and Li, Y. J. (1998) Well Development of *Suaeda* salsa, Plants 3, 12.
- Siikamäki, J., Sanchirico, J. N., Jardine, S., McLaughlin, D. and Morris, D. F. (2012) Blue carbon: global options for reducing emissions from the degradation and development of coastal ecosystems. Washington, DC, USA.
- Spalding, M., Kainuma, M. and Collins, L. (2010) World atlas of mangroves. London: Earthscan and James & James.
- 19. Sun, Y., Wang, Q., Lu, X. D., Okane, I. and Kakishima, M. (2011) Endophytic fungi associated with two *Suaeda* species growing in alkaline soil in China. Mycosphere 2(3), 239–248.
- Walkley, A. and Black, I. A. (1934) An examination of the Degtiareff method for determining soil organic matter and a proposed modification of the chromic acid titration method. Soil Science. 37. 29 – 38.
- Wetson, A. M., Zorb, C., John, E. A. and Flowers, T. J. (2012) High phenotypic plasticity of *Suaeda maritima* observed under hypoxic conditions in relation to its physiological basis. Annals of Botany, 109(5): 1027–1036.